TO: Marcy Betlach,

LinC Program Coordinator

FROM: Andrew LaManque, De Anza Research

Elena Litvinova, Student Assistant

SUBJECT: LinC Survey, Winter 2008

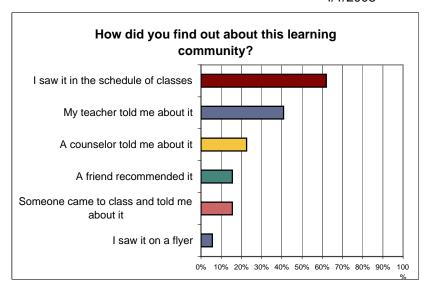
The LinC survey was conducted in March of 2008. A total of 125 students responded, less than the Fall 2007 total of 151. Important highlights include:

- The top two way students found out about the learning community were: through the schedule of classes (38%, 44 of 115), and through a teacher (25%, 29 of 115).
- 24% (28 of 117) of the respondents spoke up in class "very often"; this is **less** that the past average of 30%. The following are specific sections with the below the past average percentages (other sections are above the past average; sections with n=1 are not included).
 - ESL262.01D 23%
 - LART100.01D 18%
 - PSYC001.06D 18%
 - LART100.03D -23%
- 57% (67 of 118) of the respondents worked with classmates during class "very often", which is slightly **higher** than the 56% average (57% before Fall 2007).
- 56% (70 of 124) of the respondents said that their thinking is more analytical and critical is "much" or "very much" a benefit they received from the learning community; this is **consistent** with the 56% past average.
- 50% (62 of 124) of the respondents said that working more effectively with others is "much" or "very much" a benefit they received from the learning community; this is **lower** than the 55% past average. The following are specific sections with the below the past average percentages (other sections are above the past average; sections with n=1 are not included).
 - ESL262.01D 38%
 - EWRT001B12D 33%
 - PSYC001.06D 33%
 - LART100.03D 50%
- 51% (63 of 123) of the respondents said that learning more effectively is "much" or "very much" a benefit they received from their experience in this learning community. This is considerably **lower** than the 60% past average. The following are specific sections with the below the past average percentages (other sections are above the past average; sections with n=1 are not included).
 - LART100.01D 43%

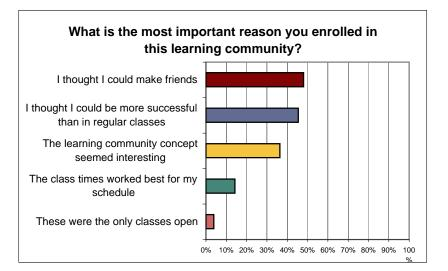
- ESL262.01D 49%
- EWRT001B12D 33%
- LART100.03D 41%
- 49% (61 of 124) of the respondents said that having more confidence in their academic abilities is "much" or "very much" a benefit they received from their experience in this learning community. This is considerably **lower** than the 58% past average. The following are specific sections with the below the past average percentages (other sections are above the past average; sections with n=1 are not included).
 - LART100.01D 50%
 - ESL262.01D 36%
 - EWRT001B.12D 50%
 - LART100.03D-41%
- 27% (34 of 124) of the respondents said that being better at using counseling, academic and other student services is "much" or "very much" a benefit they received from their experience in this learning community. This is **lower** than the 34% past average. The following are specific sections with the below the past average percentages (other sections are above the past average; sections with n=1 are not included).
 - LART100.01D 32%
 - ESL262.01D 18%
 - EWRT001.12D 0%
 - PSYCH001.06D 33%
 - LART100.03D 27%
- 42% (52 of 124) of the respondents said that being more successful because they have gotten the support they needed is "much" or "very much" a benefit they received from their experience in this learning community. This is much **lower** than the 57% past average. This is **lower** than the 34% past average. The following are specific sections with the below the past average percentages (other sections are above the past average; sections with n=1 are not included).
 - LART100.01D 50%
 - ESL262.01D 34%
 - PSYC001.06D 34%
 - LART100.03D 32%

1. How did you find out about this learning community?

Response	Number	Percent
I saw it in the schedule of classes	44	62%
My teacher told me about it	29	41%
A counselor told me about it	16	23%
A friend recommended it	11	15%
Someone came to class and told	11	15%
I saw it on a flyer	4	6%
Total Valid	71	100%
Total Missing	54	
Total	125	



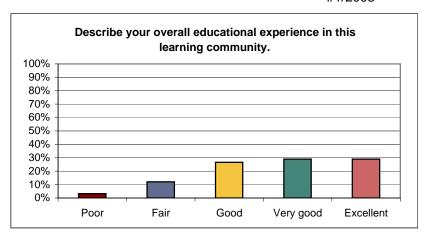
Response	Number	Percent
I thought I could make friends	37	48%
I thought I could be more	35	45%
successful than in regular classes		
The learning community concept	28	36%
seemed interesting		
The class times worked best for	11	14%
my schedule		
These were the only classes open	3	4%
Total Valid	77	100%
Total Missing	48	
Total	125	



									Total				
	Rarely/Hardl								Respond				
Question	Ne	Never		ver	Sometimes		Often		Very Often		ents	Students	
	N	%	N	%	N	%	N	%	N	%	n	N	
Connected and integrated ideas, concepts or skills from the different classes in the learning community when discussing material and doing assignments.	2	2%	15	13%	36	31%	43	36%	22	19%	118	125	
4. Looked at new ways to synthesize, connect or organize information, ideas and experiences.	1	1%	10	8%	38	32%	49	42%	20	17%	118	125	
5. Judged the quality, value and accuracy of methods, positions, arguments or information.	1	1%	17	14%	39	33%	41	35%	20	17%	118	125	
6. Used theories or concepts to look at practical problems or perform new skills.	1	1%	17	14%	38	32%	47	40%	15	13%	118	125	
7. Spoke up in class discussions and asked questions in class.	6	5%	20	17%	35	30%	28	24%	28	24%	117	125	
8. Worked with classmates during class.	0	0%	3	3%	11	9%	37	31%	67	57%	118	125	
9. Worked on assignments or discussed material with classmates outside of class.	9	8%	28	24%	45	38%	22	19%	14	12%	118	125	
10. Discussed ideas from the readings, lectures or discussions with non-classmates outside of class.	19	16%	24	20%	42	36%	22	19%	11	9%	118	125	
11. Discussed assignments or material individually with an instructor in class.	8	7%	27	23%	51	43%	24	20%	8	7%	118	125	
12. Discussed assignments or material with an instructor outside of class.	36	31%	42	36%	29	25%	6	5%	5	4%	118	125	
13. Discussed academic or career plans with a counselor or academic advisor.	24	20%	32	27%	27	23%	24	20%	11	9%	118	125	
14. Discussed personal, family or other non-academic issues with a counselor.	78	66%	17	14%	13	11%	6	5%	4	3%	118	125	
15. Put more time and effort into your work than you thought you would because of your classmates' expectations.	6	5%	23	19%	49	42%	29	25%	11	9%	118	125	
16. Had conversations with your classmates about diversity, such as race, ethnicity, religion, mental and physical challenges, or sexual orientation.	16	14%	26	22%	40	34%	24	20%	12	10%	118	125	

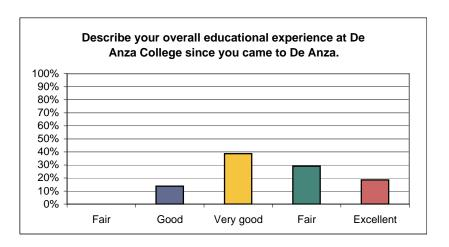
							Total					
					_						Respond	
Question	Not	at all	Very		Sor			uch	Very	Much	ents	Students
	Ν	%	Ν	%	N	%	N	%	N	%	N	N
17. My writing is more effective and clear.	2	2%	7	6%	18	15%	55	44%	42	34%	124	125
18. My speaking is more effective and clear.	7	6%	15	12%	42	34%	44	35%	16	13%	124	125
19. My thinking is more analytical and critical (questioning).	3	2%	10	8%	41	33%	45	36%	25	20%	124	125
20. I work more effectively with others.	3	2%	13	10%	46	37%	37	30%	25	20%	124	125
21. I learn more effectively.	3	2%	7	6%	50	41%	42	34%	21	17%	123	125
22. I have more confidence in my academic abilities.	5	4%	7	6%	51	41%	42	34%	19	15%	124	125
23. I have better study skills, including time management.	4	3%	19	15%	50	40%	32	26%	19	15%	124	125
24. I have more successful and satisfying social interactions.	4	3%	11	9%	52	42%	37	30%	20	16%	124	125
25. I am better at using counseling, academic and other student services.	12	10%	32	26%	46	37%	26	21%	8	6%	124	125
26. I am more successful because I have gotten the support I need.	11	9%	11	9%	50	40%	34	27%	18	15%	124	125
		s not	not frie	ortive	a lit frien	dly,	supp	ndly, ortive	supp	riendly, ortive	Total Respond ents	Total Students
Question		ply	or he	•	suppo			nelpful		nelpful		
27. Describe the quality of your relationships with teachers in this learning community.	N 3	% 2%	N 9	% 7%	N 15	% 12%	N 52	% 42%	N 45	% 36%	N 124	N 125
28. Describe the quality of your relationships with the counselor in this learning community.	37	30%	8	7%	25	20%	28	23%	25	20%	123	125
29. Describe the quality of your relationships with classmates in this learning community.	0	0%	3	2%	20	16%	47	38%	54	44%	124	125

Response	Number	Percent
Poor	4	3%
Fair	15	12%
Good	33	27%
Very good	36	29%
Excellent	36	29%
Total Valid	124	100%
Total Missing	1	
Total	125	

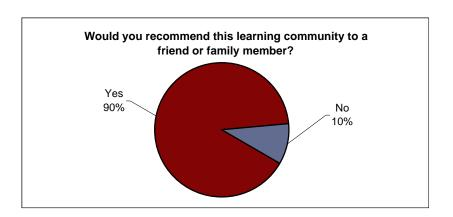


31. Describe your overall educational experience at De Anza College since you came to De Anza.

Response	Number	Percent
Fair	0	0%
Good	17	14%
Very good	48	39%
Fair	36	29%
Excellent	23	19%
Total Valid	124	100%
Total Missing	1	
Total	125	



Response	Number	Percent
Yes	112	90%
No	12	10%
Total Valid	124	100%
Total Missing	1	
Total	125	



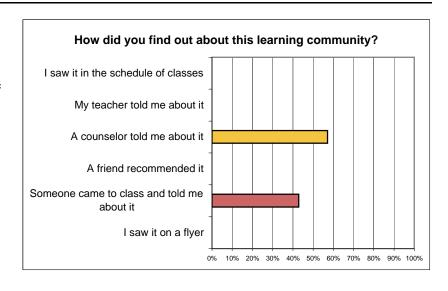
Winter 2008 Responses by Section (all questions follow this page)

		1		2		3		4		5		Total	
		Count	Compi										
I am better at	COUN080X02D					4	57%	3	43%			7	100%
using counseling, academic and	ESL 262.01D	7	18%	13	33%	12	31%	5	13%	2	5%	39	100%
academic and other student	ESL 263.01D							1	100%			1	100%
services	EWRT001B12D			3	50%	3	50%					6	100%
	EWRT002.08D			2	22%	3	33%	2	22%	2	22%	9	100%
	LART100.01D	2	9%	4	18%	9	41%	5	23%	2	9%	22	100%
F	LART100.03D	1	5%	5	23%	10	45%	6	27%			22	100%
	PSYC001.06D	2	11%	5	28%	5	28%	4	22%	2	11%	18	100%
	Total	12	10%	32	26%	46	37%	26	21%	8	6%	124	100%
Describe your overall	COUN080X02D					1	14%	5	71%	1	14%	7	100%
educational	ESL 262.01D			7	18%	15	38%	10	26%	7	18%	39	100%
experience at De Anza	ESL 263.01D							1	100%			1	100%
College since you came to	EWRT001B12D					2	33%	2	33%	2	33%	6	100%
De Anza.	EWRT002.08D			1	11%	2	22%	3	33%	3	33%	9	100%
	LART100.01D			5	23%	9	41%	3	14%	5	23%	22	100%
	LART100.03D			1	5%	14	64%	6	27%	1	5%	22	100%
	PSYC001.06D			3	17%	5	28%	6	33%	4	22%	18	100%
	Total			17	14%	48	39%	36	29%	23	19%	124	100%

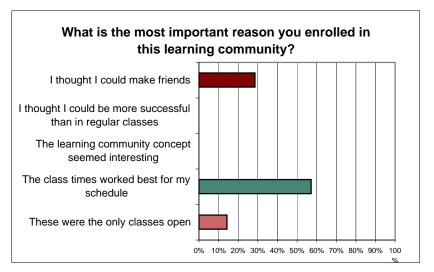
Course: COUN080X02D

1. How did you find out about this learning community?

Response	Number	Percent
I saw it in the schedule of classes	0	0%
My teacher told me about it	0	0%
A counselor told me about it	4	57%
A friend recommended it	0	0%
Someone came to class and told	3	43%
I saw it on a flyer	0	0%
Total Valid	7	100%
Total Missing	0	
Total	7	



Response	Number	Percent
I thought I could make friends	2	29%
I thought I could be more	0	0%
successful than in regular classes		
The learning community concept	0	0%
seemed interesting		
The class times worked best for	4	57%
my schedule		
These were the only classes open	1	14%
Total Valid	7	100%
Total Missing	0	
Total	7	

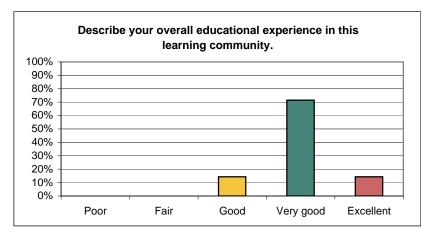


Question	Ne	Fever	Rarely/Hardl y Ever		l Sometimes		Often		Very Often		Total Respond ents	Total Students	
	N	%	N	%	N	%	N	%	N	%	n	N	
Connected and integrated ideas, concepts or skills from the different classes in the learning community when discussing material and doing assignments.	0	0%	1	14%	3	43%	2	29%	1	14%	7	7	
4. Looked at new ways to synthesize, connect or organize information, ideas and experiences.	0	0%	1	14%	3	43%	2	29%	1	14%	7	7	
5. Judged the quality, value and accuracy of methods, positions, arguments or information.	0	0%	1	14%	4	57%	2	29%	0	0%	7	7	
6. Used theories or concepts to look at practical problems or perform new skills.	0	0%	0	0%	0	0%	2	29%	5	71%	7	7	
7. Spoke up in class discussions and asked questions in class.	0	0%	1	14%	2	29%	1	14%	3	43%	7	7	
8. Worked with classmates during class.	0	0%	0	0%	0	0%	4	57%	3	43%	7	7	
Worked on assignments or discussed material with classmates outside of class.	0	0%	3	43%	1	14%	3	43%	0	0%	7	7	
10. Discussed ideas from the readings, lectures or discussions with non-classmates outside of class.	1	14%	1	14%	5	71%	0	0%	0	0%	7	7	
11. Discussed assignments or material individually with an instructor in class.	0	0%	2	29%	2	29%	3	43%	0	0%	7	7	
12. Discussed assignments or material with an instructor outside of class.	1	14%	1	14%	5	71%	0	0%	0	0%	7	7	
13. Discussed academic or career plans with a counselor or academic advisor.	1	14%	1	14%	5	71%	0	0%	0	0%	7	7	
14. Discussed personal, family or other non-academic issues with a counselor.	2	29%	4	57%	1	14%	0	0%	0	0%	7	7	
15. Put more time and effort into your work than you thought you would because of your classmates' expectations.	1	14%	2	29%	3	43%	1	14%	0	0%	7	7	
16. Had conversations with your classmates about diversity, such as race, ethnicity, religion, mental and physical challenges, or sexual orientation.	1	14%	1	14%	4	57%	1	14%	0	0%	7	7	

Quantities	Not at all Very little Some M			.1	Mari	N 4 I	Total Respond Total					
Question								Much		Much	ents	Students
17. My writing is more effective and clear.	N 0	% 0%	N 0	% 0%	N 2	% 29%	N 5	% 71%	N 0	% 0%	N 7	7
18. My speaking is more effective and clear.	0	0%	1	14%	2	29%	4	57%	0	0%	7	7
19. My thinking is more analytical and critical (questioning).	0	0%	1	14%	2	29%	4	57%	0	0%	7	7
20. I work more effectively with others.	0	0%	0	0%	3	43%	3	43%	1	14%	7	7
21. I learn more effectively.	0	0%	0	0%	2	29%	3	43%	2	29%	7	7
22. I have more confidence in my academic abilities.	0	0%	0	0%	1	14%	5	71%	1	14%	7	7
23. I have better study skills, including time management.	0	0%	0	0%	4	57%	2	29%	1	14%	7	7
24. I have more successful and satisfying social interactions.	0	0%	1	14%	3	43%	2	29%	1	14%	7	7
25. I am better at using counseling, academic and other student services.	0	0%	0	0%	4	57%	3	43%	0	0%	7	7
26. I am more successful because I have gotten the support I need.	0	0%	0	0%	3	43%	2	29%	2	29%	7	7
	doe	s not	not frie	•	a lit frien			ndly, ortive	very fr	iendly, ortive	Total Respond	
Question	apply		or he	lpful	suppo	ortive	and I	nelpful	and h	elpful	ents	Students
27. Describe the quality of your relationships with teachers in this learning community.	N 0	% 0%	N 0	% 0%	N 2	% 29%	N 5	% 7 1%	N 0	% 0%	N 7	N 7
28. Describe the quality of your relationships with the counselor in this learning community.	1	14%	0	0%	0	0%	4	57%	2	29%	7	7
29. Describe the quality of your relationships with classmates in	0	0%	0	0%	0	0%	3	43%	4	57%	7	7

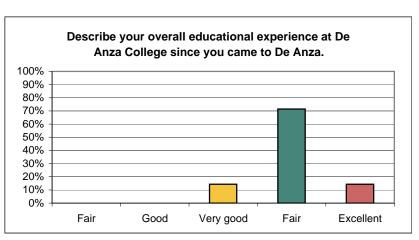
this learning community.

Response	Number	Percent
Poor	0	0%
Fair	0	0%
Good	1	14%
Very good	5	71%
Excellent	1	14%
Total Valid	7	100%
Total Missing	0	
Total	7	



31. Describe your overall educational experience at De Anza College since you came to De Anza.

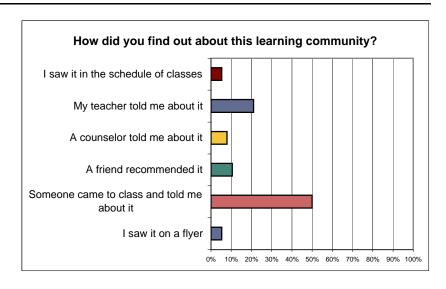
Response	Number	Percent
Fair	0	0%
Good	0	0%
Very good	1	14%
Fair	5	71%
Excellent	1	14%
Total Valid	7	100%
Total Missing	0	
Total	7	



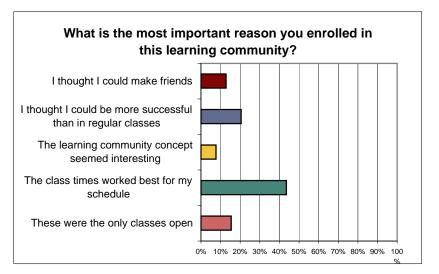
Response	Number	Percent
Yes	7	100%
No	0	0%
Total Valid	7	100%
Total Missing	0	
Total	7	

1. How did you find out about this learning community?

Response	Number	Percent
I saw it in the schedule of classes	2	5%
My teacher told me about it	8	21%
A counselor told me about it	3	8%
A friend recommended it	4	11%
Someone came to class and told	19	50%
I saw it on a flyer	2	5%
Total Valid	38	100%
Total Missing	2	
Total	40	



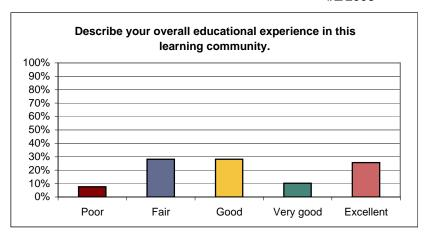
Response	Number	Percent
I thought I could make friends	5	13%
I thought I could be more	8	21%
successful than in regular classes		
The learning community concept	3	8%
seemed interesting		
The class times worked best for	17	44%
my schedule		
These were the only classes open	6	15%
Total Valid	39	100%
Total Missing	1	
Total	40	



											Total	
		ı	Rarely								Respond	
Question	Ne	ever	y E	ver	Some	times	Of	ten	Very (Often	ents	Students
	Ν	%	Ν	%	Ν	%	N	%	N	%	n	N
Connected and integrated ideas, concepts or skills from the different classes in the learning community when discussing material and doing assignments.	0	0%	6	15%	11	28%	14	36%	8	21%	39	40
4. Looked at new ways to synthesize, connect or organize information, ideas and experiences.	1	3%	3	8%	15	38%	13	33%	7	18%	39	40
5. Judged the quality, value and accuracy of methods, positions, arguments or information.	1	3%	7	18%	11	28%	11	28%	9	0%	39	40
6. Used theories or concepts to look at practical problems or perform new skills.	0	0%	9	23%	10	26%	14	36%	6	15%	39	40
7. Spoke up in class discussions and asked questions in class.	1	3%	7	18%	11	28%	11	28%	9	23%	39	40
8. Worked with classmates during class.	0	0%	0	0%	0	0%	13	33%	26	67%	39	40
Worked on assignments or discussed material with classmates outside of class.	6	15%	11	28%	12	31%	3	8%	7	18%	39	40
10. Discussed ideas from the readings, lectures or discussions with non-classmates outside of class.	13	33%	8	21%	8	21%	7	18%	3	8%	39	40
11. Discussed assignments or material individually with an instructor in class.	2	5%	13	33%	12	31%	7	18%	5	13%	39	40
12. Discussed assignments or material with an instructor outside of class.	20	51%	13	33%	2	5%	2	5%	2	5%	39	40
13. Discussed academic or career plans with a counselor or academic advisor.	11	28%	14	36%	7	18%	3	8%	4	10%	39	40
14. Discussed personal, family or other non-academic issues with a counselor.	27	69%	4	10%	4	10%	2	5%	2	5%	39	40
15. Put more time and effort into your work than you thought you would because of your classmates' expectations.	1	3%	8	21%	18	46%	4	10%	8	21%	39	40
16. Had conversations with your classmates about diversity, such as race, ethnicity, religion, mental and physical challenges, or sexual orientation.	7	18%	9	23%	13	33%	7	18%	3	8%	39	40

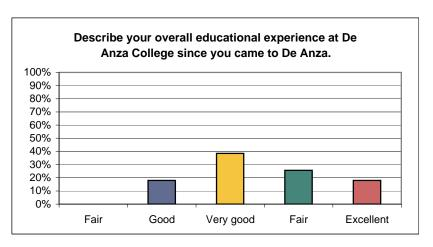
											Total	
Overtien			.,		_				.,		Respond	
Question		at all	Very		Sor			uch		Much	ents	Students
47. M. Charles and Mark and Indian	N	%	N	%	N	%	N	%	N	%	N	N
17. My writing is more effective and clear.	1	3%	3	8%	19	49%	10	26%	6	15%	39	40
18. My speaking is more effective and clear.	4	10%	8	21%	15	38%	10	26%	2	5%	39	40
19. My thinking is more analytical and critical (questioning).	2	5%	2	5%	17	44%	12	31%	6	15%	39	40
20. I work more effectively with others.	3	8%	4	10%	17	44%	9	23%	6	15%	39	40
21. I learn more effectively.	2	5%	3	8%	15	38%	10	26%	9	23%	39	40
22. I have more confidence in my academic abilities.	3	8%	7	18%	15	38%	9	23%	5	13%	39	40
23. I have better study skills, including time management.	4	10%	9	23%	15	38%	7	18%	4	10%	39	40
24. I have more successful and satisfying social interactions.	1	3%	8	21%	18	46%	7	18%	5	13%	39	40
25. I am better at using counseling, academic and other student services.	7	18%	13	33%	12	31%	5	13%	2	5%	39	40
26. I am more successful because I have gotten the support I need.	8	21%	8	21%	10	26%	10	26%	3	8%	39	40
			not fri	م ماله م	o lii	41.0	fria	م داله د		برالم صحار	Total	
	doe	s not	not frie	•	a lit frien			ndly, ortive	-	riendly, ortive	Respond	Total
Question		ply	or he		suppo			nelpful		nelpful	ents	Students
	N	%	N	<u>.</u> %	N	%	N	%	N	%	N	N
27. Describe the quality of your relationships with teachers in this learning community.	2	5%	8	21%	4	10%	14	36%	11	28%	39	40
28. Describe the quality of your relationships with the counselor in this learning community.	10	26%	6	16%	9	24%	8	21%	5	13%	38	40
29. Describe the quality of your relationships with classmates in this learning community.	0	0%	0	0%	3	8%	6	15%	15	38%	39	40

Response	Number	Percent
Poor	3	8%
Fair	11	28%
Good	11	28%
Very good	4	10%
Excellent	10	26%
Total Valid	39	100%
Total Missing	1	
Total	40	



31. Describe your overall educational experience at De Anza College since you came to De Anza.

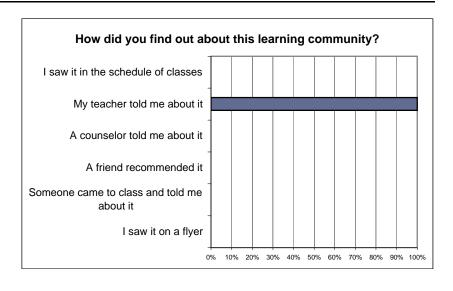
Response	Number	Percent
Fair	0	0%
Good	7	18%
Very good	15	38%
Fair	10	26%
Excellent	7	18%
Total Valid	39	100%
Total Missing	1	
Total	40	



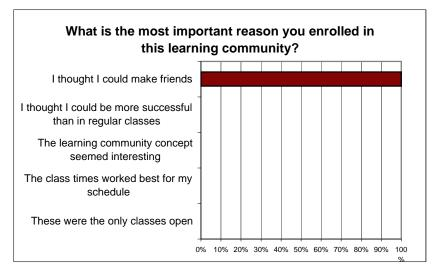
Response	Number	Percent
Yes	31	79%
No	8	21%
Total Valid	39	100%
Total Missing	1	
Total	40	

1. How did you find out about this learning community?

Response	Number	Percent
I saw it in the schedule of classes	0	0%
My teacher told me about it	1	100%
A counselor told me about it	0	0%
A friend recommended it	0	0%
Someone came to class and told	0	0%
I saw it on a flyer	0	0%
Total Valid	1	100%
Total Missing	0	
Total	1	



Response	Number	Percent
I thought I could make friends	1	100%
I thought I could be more	0	0%
successful than in regular classes		
The learning community concept	0	0%
seemed interesting		
The class times worked best for	0	0%
my schedule		
These were the only classes open	0	0%
Total Valid	1	100%
Total Missing	0	
Total	1	




											Total	
		F	Rarely	/Hardl							Respond	Total
Question	Ne	ever	уE	ver	Some	times	Of	ften	Very	Often	ents	Students
	N	%	N	%	N	%	N	%	N	%	n	N
Connected and integrated ideas, concepts or skills from the different classes in the learning community when discussing material and doing assignments.	0	0%	0	0%	1	100%	0	0%	0	0%	1	1
4. Looked at new ways to synthesize, connect or organize information, ideas and experiences.	0	0%	0	0%	0	0%	0	0%	1	100%	1	1
5. Judged the quality, value and accuracy of methods, positions, arguments or information.	0	0%	0	0%	0	0%	1	100%	0	0%	1	1
6. Used theories or concepts to look at practical problems or perform new skills.	0	0%	0	0%	0	0%	1	100%	0	0%	1	1
7. Spoke up in class discussions and asked questions in class.	0	0%	0	0%	1	100%	0	0%	0	0%	1	1
8. Worked with classmates during class.	0	0%	0	0%	0	0%	0	0%	1	100%	1	1
Worked on assignments or discussed material with classmates outside of class.	0	0%	0	0%	1	100%	0	0%	0	0%	1	1
10. Discussed ideas from the readings, lectures or discussions with non-classmates outside of class.	0	0%	0	0%	0	0%	0	0%	1	100%	1	1
11. Discussed assignments or material individually with an instructor in class.	0	0%	0	0%	0	0%	1	100%	0	0%	1	1
12. Discussed assignments or material with an instructor outside of class.	0	0%	1	100%	0	0%	0	0%	0	0%	1	1
13. Discussed academic or career plans with a counselor or academic advisor.	0	0%	1	100%	0	0%	0	0%	0	0%	1	1
14. Discussed personal, family or other non-academic issues with a counselor.	1	100%	0	0%	0	0%	0	0%	0	0%	1	1
15. Put more time and effort into your work than you thought you would because of your classmates' expectations.	0	0%	1	100%	0	0%	0	0%	0	0%	1	1
16. Had conversations with your classmates about diversity, such as race, ethnicity, religion, mental and physical challenges, or sexual orientation.	0	0%	0	0%	0	0%	1	100%	0	0%	1	1

Question	Not	at all	Very	little	So	me	М	uch	Very	Much	Total Respond ents	Total Students
	N	%	N	%	N	%	N	%	N	%	N	N
17. My writing is more effective and clear.	0	0%	0	0%	1	100%	0	0%	0	0%	1	1
18. My speaking is more effective and clear.	0	0%	0	0%	0	0%	1	100%	0	0%	1	1
19. My thinking is more analytical and critical (questioning).	0	0%	0	0%	0	0%	1	100%	0	0%	1	1
20. I work more effectively with others.	0	0%	0	0%	0	0%	0	0%	1	100%	1	1
21. I learn more effectively.	0	0%	0	0%	0	0%	1	100%	0	0%	1	1
22. I have more confidence in my academic abilities.	0	0%	0	0%	1	100%	0	0%	0	0%	1	1
23. I have better study skills, including time management.	0	0%	0	0%	0	0%	1	100%	0	0%	1	1
24. I have more successful and satisfying social interactions.	0	0%	0	0%	1	100%	0	0%	0	0%	1	1
25. I am better at using counseling, academic and other student services.	i 0	0%	0	0%	0	0%	1	100%	0	0%	1	1
26. I am more successful because I have gotten the support I need.	0	0%	0	0%	0	0%	1	100%	0	0%	1	1

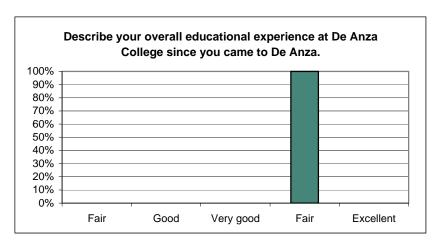
	does	s not	not frie suppo		a litt friend		frier supp	• •	,	iendly, ortive	Total Respond	
Question	apı	ply	or hel	pful	suppo	rtive	and h	elpful	and h	nelpful	ents	Students
	N	%	N	%	N	%	N	%	N	%	N	N
27. Describe the quality of your relationships with teachers in this learning community.	0	0%	0	0%	0	0%	0	0%	1	100%	1	1
28. Describe the quality of your relationships with the counselor in this learning community.	0	0%	0	0%	0	0%	0	0%	1	100%	1	1
29. Describe the quality of your relationships with classmates in this learning community.	0	0%	0	0%	0	0%	0	0%	1	100%	1	1

Response	Number	Percent
Poor	0	0%
Fair	0	0%
Good	0	0%
Very good	0	0%
Excellent	1	100%
Total Valid	1	100%
Total Missing	0	
Total	1	



31. Describe your overall educational experience at De Anza College since you came to De Anza.

Response	Number	Percent
Fair	0	0%
Good	0	0%
Very good	0	0%
Fair	1	100%
Excellent	0	0%
Total Valid	1	100%
Total Missing	0	
Total	1	

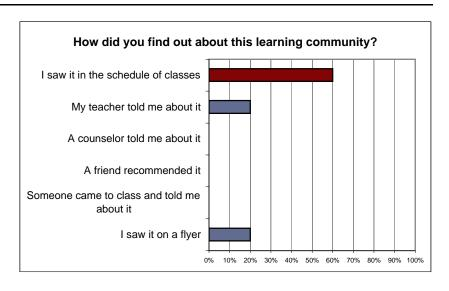


Response	Number	Percent
Yes	1	100%
No	0	0%
Total Valid	1	100%
Total Missing	0	
Total	1	

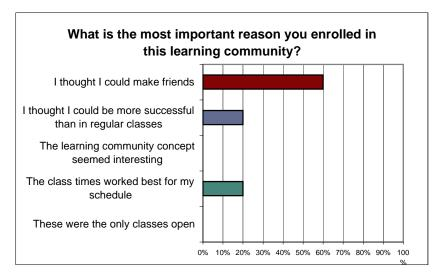
Course: EWRT001B12D

1. How did you find out about this learning community?

Response	Number	Percent
I saw it in the schedule of classes	3	60%
My teacher told me about it	1	20%
A counselor told me about it	0	0%
A friend recommended it	0	0%
Someone came to class and told	0	0%
I saw it on a flyer	1	20%
Total Valid	5	100%
Total Missing	1	
Total	6	



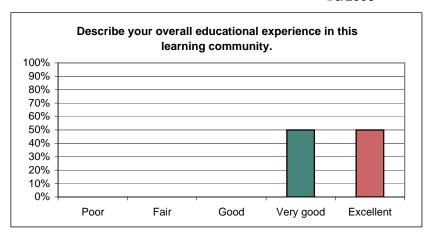
Response	Number	Percent
I thought I could make friends	3	60%
I thought I could be more	1	20%
successful than in regular classes		
The learning community concept	0	0%
seemed interesting		
The class times worked best for	1	20%
my schedule		
These were the only classes open	0	0%
Total Valid	5	100%
Total Missing	1	
Total	6	



			-	/Hardl							Total Respond	Total
Question		ever	у Е		Some			ten		Often	ents	Students
0. 0	Ν	%	N	%	N	%	N	%	N	%	n	N
Connected and integrated ideas, concepts or skills from the different classes in the learning community when discussing material and doing assignments.	0	0%	0	0%	0	0%	1	20%	4	80%	5	6
4. Looked at new ways to synthesize, connect or organize information, ideas and experiences.	0	0%	0	0%	1	20%	2	40%	2	40%	5	6
Judged the quality, value and accuracy of methods, positions, arguments or information.	0	0%	1	20%	0	0%	2	40%	2	40%	5	6
6. Used theories or concepts to look at practical problems or perform new skills.	0	0%	0	0%	0	0%	4	80%	1	20%	5	6
7. Spoke up in class discussions and asked questions in class.	0	0%	0	0%	0	0%	3	60%	2	40%	5	6
8. Worked with classmates during class.	0	0%	0	0%	0	0%	0	0%	5	100%	5	6
Worked on assignments or discussed material with classmates outside of class.	0	0%	3	60%	1	20%	0	0%	1	20%	5	6
10. Discussed ideas from the readings, lectures or discussions with non-classmates outside of class.	0	0%	1	20%	2	40%	0	0%	2	40%	5	6
11. Discussed assignments or material individually with an instructor in class.	0	0%	1	20%	2	40%	0	0%	2	40%	5	6
12. Discussed assignments or material with an instructor outside of class.	1	20%	1	20%	2	40%	0	0%	1	20%	5	6
13. Discussed academic or career plans with a counselor or academic advisor.	2	40%	0	0%	2	40%	1	20%	0	0%	5	6
14. Discussed personal, family or other non-academic issues with a counselor.	5	100%	0	0%	0	0%	0	0%	0	0%	5	6
15. Put more time and effort into your work than you thought you would because of your classmates' expectations.	0	0%	1	20%	1	20%	3	60%	0	0%	5	6
 Had conversations with your classmates about diversity, such as race, ethnicity, religion, mental and physical challenges, or sexual orientation. 	0	0%	1	20%	2	40%	1	20%	1	20%	5	6

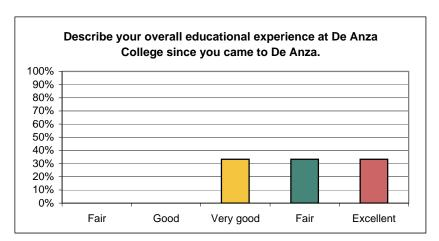
									Total			
Overtion	Nice		17	Pod.	0						Respond	
Question		at all	Very		Sor			uch		Much	ents	Students
17. My writing is more effective and clear.	N 0	% 0%	N 1	% 17%	N 2	% 33%	N 1	% 17%	N 2	% 33%	N 6	N 6
18. My speaking is more effective and clear.	0	0%	0	0%	1	17%	3	50%	2	33%	6	6
19. My thinking is more analytical and critical (questioning).	0	0%	1	17%	2	33%	1	17%	2	33%	6	6
20. I work more effectively with others.	0	0%	1	17%	3	50%	0	0%	2	33%	6	6
21. I learn more effectively.	0	0%	2	33%	2	33%	0	0%	2	33%	6	6
22. I have more confidence in my academic abilities.	0	0%	0	0%	3	50%	1	17%	2	33%	6	6
23. I have better study skills, including time management.	0	0%	0	0%	2	33%	3	50%	1	17%	6	6
24. I have more successful and satisfying social interactions.	0	0%	0	0%	1	17%	3	50%	2	33%	6	6
25. I am better at using counseling, academic and other student services.	0	0%	3	50%	3	50%	0	0%	0	0%	6	6
26. I am more successful because I have gotten the support I need.	0	0%	0	0%	1	17%	3	50%	2	33%	6	6
Question		s not	not frie	ortive	a lit	dly,	supp	ndly, ortive	supp	riendly, ortive	Total Respond ents	Total Students
Question	_	ply	or he		suppo		_	nelpful		nelpful		
27. Describe the quality of your relationships with teachers in this learning community.	N 0	% 0%	N 0	% 0%	N 0	% 0%	N 2	% 33%	N 4	% 67%	N 6	N 6
28. Describe the quality of your relationships with the counselor in this learning community.	3	50%	0	0%	1	17%	2	33%	0	0%	6	6
29. Describe the quality of your relationships with classmates in this learning community.	0	0%	0	0%	0	0%	2	33%	4	67%	6	6

Response	Number	Percent
Poor	0	0%
Fair	0	0%
Good	0	0%
Very good	3	50%
Excellent	3	50%
Total Valid	6	100%
Total Missing	0	
Total	6	



31. Describe your overall educational experience at De Anza College since you came to De Anza.

Response	Number	Percent
Fair	0	0%
Good	0	0%
Very good	2	33%
Fair	2	33%
Excellent	2	33%
Total Valid	6	100%
Total Missing	0	
Total	6	

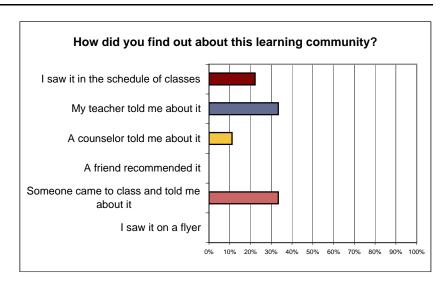


Response	Number	Percent
Yes	6	100%
No	0	0%
Total Valid	6	100%
Total Missing	0	
Total	6	

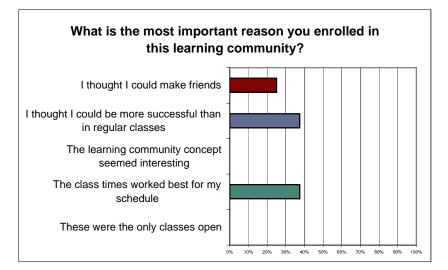
Course: EWRT002.08D

1. How did you find out about this learning community?

Response	Number	Percent
I saw it in the schedule of classes	2	22%
My teacher told me about it	3	33%
A counselor told me about it	1	11%
A friend recommended it	0	0%
Someone came to class and told	3	33%
I saw it on a flyer	0	0%
Total Valid	9	100%
Total Missing	0	
Total	9	



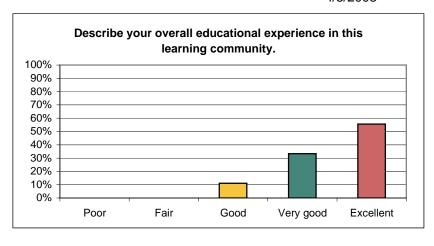
Response	Number	Percent
I thought I could make friends	2	25%
I thought I could be more	3	38%
successful than in regular classes		
The learning community concept	0	0%
seemed interesting		
The class times worked best for	3	38%
my schedule		
These were the only classes open	0	0%
Total Valid	8	100%
Total Missing	1	
Total	9	



											Total	Tatal
Question	N	ever	Rarely y E		Some	times	Of	ften	Verv	Often	Respond ents	Total Students
adosion .	N	%	N	%	N	%	N.	%	N	%	n	N
Connected and integrated ideas, concepts or skills from the different classes in the learning community when discussing material and doing assignments.	0	0%	1	11%	2	22%	3	33%	3	33%	9	9
4. Looked at new ways to synthesize, connect or organize information, ideas and experiences.	0	0%	0	0%	2	22%	5	56%	2	22%	9	9
Judged the quality, value and accuracy of methods, positions, arguments or information.	0	0%	0	0%	1	11%	7	78%	1	11%	9	9
6. Used theories or concepts to look at practical problems or perform new skills.	0	0%	0	0%	3	33%	5	56%	1	11%	9	9
7. Spoke up in class discussions and asked questions in class.	1	11%	0	0%	3	33%	2	22%	3	33%	9	9
8. Worked with classmates during class.	0	0%	0	0%	0	0%	0	0%	9	100%	9	9
Worked on assignments or discussed material with classmates outside of class.	0	0%	3	33%	3	33%	3	33%	0	0%	9	9
10. Discussed ideas from the readings, lectures or discussions with non-classmates outside of class.	0	0%	1	11%	6	67%	1	11%	1	11%	9	9
11. Discussed assignments or material individually with an instructor in class.	1	11%	0	0%	6	67%	2	22%	0	0%	9	9
12. Discussed assignments or material with an instructor outside of class.	0	0%	4	44%	4	44%	0	0%	1	11%	9	9
13. Discussed academic or career plans with a counselor or academic advisor.	2	22%	1	11%	3	33%	2	22%	1	11%	9	9
14. Discussed personal, family or other non-academic issues with a counselor.	5	56%	3	33%	0	0%	1	11%	0	0%	9	9
15. Put more time and effort into your work than you thought you would because of your classmates' expectations.	0	0%	3	33%	2	22%	4	44%	0	0%	9	9
16. Had conversations with your classmates about diversity, such as race, ethnicity, religion, mental and physical challenges, or sexual orientation.	1	11%	1	11%	3	33%	3	33%	1	11%	9	9

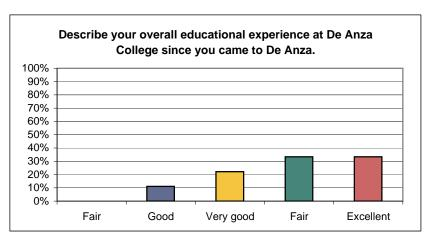
											Total	
O service											Respond	
Question		at all	Very		Sor			uch		Much	ents	Students
17. My writing is more effective and clear.	N 0	% 0%	N 0	% 0%	N 1	% 11%	N 5	% 56%	N 3	% 33%	N 9	N 9
my wrang to more encourse and died.	Ü	0 70	O	0 70	•	1170	J	30 70	J	3370	J	3
18. My speaking is more effective and clear.	0	0%	0	0%	0	0%	7	78%	2	22%	9	9
19. My thinking is more analytical and critical (questioning).	0	0%	0	0%	3	33%	3	33%	3	33%	9	9
20. I work more effectively with others.	0	0%	0	0%	1	11%	5	56%	3	33%	9	9
21. I learn more effectively.	0	0%	0	0%	2	22%	5	56%	2	22%	9	9
22. I have more confidence in my academic abilities.	0	0%	0	0%	2	22%	6	67%	1	11%	9	9
23. I have better study skills, including time management.	0	0%	0	0%	3	33%	4	44%	2	22%	9	9
24. I have more successful and satisfying social interactions.	0	0%	1	11%	0	0%	5	56%	3	33%	9	9
25. I am better at using counseling, academic and other student services.	0	0%	2	22%	3	33%	2	22%	2	22%	9	9
26. I am more successful because I have gotten the support I need.	0	0%	0	0%	4	44%	4	44%	4	44%	9	9
	doe	s not	not frie	•	a lit frien			ndly, ortive	-	riendly, ortive	Total Respond	Total
Question		ply	or he		suppo	•		nelpful		nelpful	ents	Students
	N	%	N	%	N	%	N	%	N	%	N	N
27. Describe the quality of your relationships with teachers in this learning community.	0	0%	0	0%	0	0%	2	22%	7	78%	9	9
28. Describe the quality of your relationships with the counselor in this learning community.	2	22%	0	0%	3	33%	3	33%	1	11%	9	9
29. Describe the quality of your relationships with classmates in this learning community.	0	0%	0	0%	0	0%	3	33%	6	67%	9	9

Response	Number	Percent
Poor	0	0%
Fair	0	0%
Good	1	11%
Very good	3	33%
Excellent	5	56%
Total Valid	9	100%
Total Missing	0	
Total	9	



31. Describe your overall educational experience at De Anza College since you came to De Anza.

Response	Number	Percent
Fair	0	0%
Good	1	11%
Very good	2	22%
Fair	3	33%
Excellent	3	33%
Total Valid	9	100%
Total Missing	0	
Total	9	

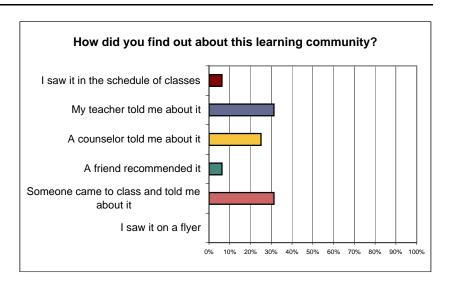


Response	Number	Percent
Yes	9	100%
No	0	0%
Total Valid	9	100%
Total Missing	0	
Total	9	

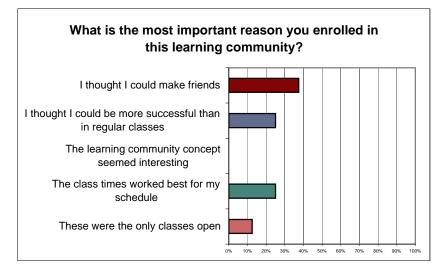
Course: LART100.01D

1. How did you find out about this learning community?

Response	Number	Percent
I saw it in the schedule of classes	1	6%
My teacher told me about it	5	31%
A counselor told me about it	4	25%
A friend recommended it	1	6%
Someone came to class and told	5	31%
I saw it on a flyer	0	0%
Total Valid	16	100%
Total Missing	6	
Total	22	



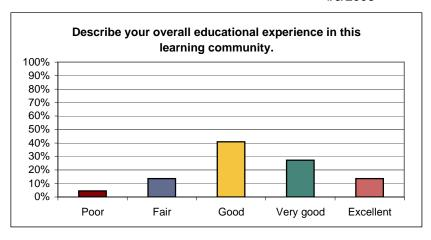
Response	Number	Percent
I thought I could make friends	6	38%
I thought I could be more	4	25%
successful than in regular classes		
The learning community concept	0	0%
seemed interesting		
The class times worked best for	4	25%
my schedule		
These were the only classes open	2	13%
Total Valid	16	100%
Total Missing	6	
Total	22	



Overview	Rarely/Hardl Never y Ever So				0		0		\	011	Total Respond ents	Total Students
Question		ever			Some			ften	Very	Otten		
Connected and integrated ideas, concepts or skills from the different classes in the learning community when discussing material and doing assignments.	N 1	% 6%	N 3	% 18%	N 6	% 35%	N 7	41%	N 0	0%	n 17	N 22
 Looked at new ways to synthesize, connect or organize information, ideas and experiences. 	0	0%	3	18%	5	29%	7	41%	2	12%	17	22
Judged the quality, value and accuracy of methods, positions, arguments or information.	0	0%	2	12%	10	59%	3	18%	2	12%	17	22
Used theories or concepts to look at practical problems or perform new skills.	0	0%	2	12%	8	47%	5	29%	2	12%	17	22
7. Spoke up in class discussions and asked questions in class.	1	6%	2	12%	4	24%	7	41%	3	18%	17	22
8. Worked with classmates during class.	0	0%	2	12%	4	24%	7	41%	4	24%	17	22
Worked on assignments or discussed material with classmates outside of class.	1	6%	3	18%	9	53%	3	18%	1	6%	17	22
10. Discussed ideas from the readings, lectures or discussions with non-classmates outside of class.	2	12%	5	29%	8	47%	1	6%	1	6%	17	22
 Discussed assignments or material individually with an instructor in class. 	2	12%	2	12%	11	65%	2	12%	0	0%	17	22
12. Discussed assignments or material with an instructor outside of class.	4	24%	3	18%	8	47%	2	12%	0	0%	17	22
 Discussed academic or career plans with a counselor or academic advisor. 	2	12%	2	12%	6	35%	4	24%	3	18%	17	22
14. Discussed personal, family or other non-academic issues with a counselor.	9	53%	4	24%	3	18%	1	6%	0	0%	17	22
15. Put more time and effort into your work than you thought you would because of your classmates' expectations.	1	6%	4	24%	5	29%	7	41%	0	0%	17	22
 Had conversations with your classmates about diversity, such as race, ethnicity, religion, mental and physical challenges, or sexual orientation. 	2	12%	6	35%	5	29%	3	18%	1	6%	17	22

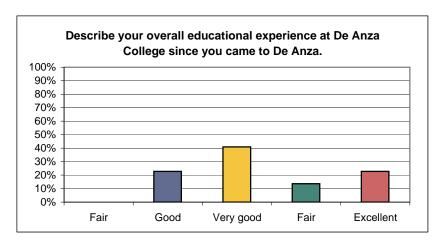
											Total	
Overetion			.,	1244	_						Respond	Total
Question		at all	Very		Sor			uch		Much	ents	Students
17. My writing is more effective and clear.	N 0	% 0%	N 1	% 5%	N 8	% 36%	N 10	% 45%	N 3	% 14%	N 22	N 22
18. My speaking is more effective and clear.	2	9%	3	14%	8	36%	6	27%	3	14%	22	22
19. My thinking is more analytical and critical (questioning).	1	5%	4	18%	5	23%	5	23%	7	32%	22	22
20. I work more effectively with others.	0	0%	2	9%	5	23%	9	41%	6	27%	22	22
21. I learn more effectively.	1	5%	0	0%	11	52%	6	29%	3	14%	21	22
22. I have more confidence in my academic abilities.	1	5%	0	0%	10	45%	8	36%	3	14%	22	22
23. I have better study skills, including time management.	0	0%	3	15%	8	40%	9	45%	0	0%	20	22
24. I have more successful and satisfying social interactions.	1	5%	0	0%	13	59%	5	23%	3	14%	22	22
25. I am better at using counseling, academic and other student services.	2	9%	4	18%	9	41%	5	23%	2	9%	22	22
26. I am more successful because I have gotten the support I need.	1	5%	0	0%	10	45%	7	32%	4	18%	22	22
		s not	not frie	ortive	a lit frien	dly,	supp	ndly, ortive	supp	riendly, ortive	Total Respond	Total
Question	ap	ply	or he	•	suppo			nelpful		nelpful	ents	Students
27. Describe the quality of your relationships with teachers in this learning community.	N 0	% 0%	N 0	% 0%	N 6	% 27%	N 12	% 55%	N 4	% 18%	N 22	N 22
28. Describe the quality of your relationships with the counselor in this learning community.	5	23%	0	0%	5	23%	6	27%	6	27%	22	9
29. Describe the quality of your relationships with classmates in this learning community.	0	0%	0	0%	3	14%	12	55%	7	32%	22	9

Response	Number	Percent
Poor	1	5%
Fair	3	14%
Good	9	41%
Very good	6	27%
Excellent	3	14%
Total Valid	22	100%
Total Missing	0	
Total	22	



31. Describe your overall educational experience at De Anza College since you came to De Anza.

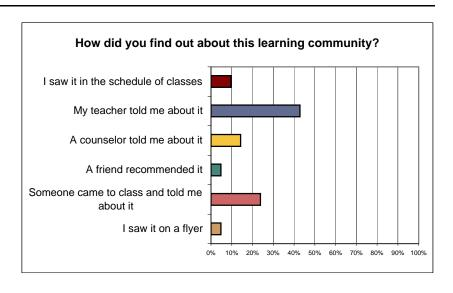
Response	Number	Percent
Fair	0	0%
Good	5	23%
Very good	9	41%
Fair	3	14%
Excellent	5	23%
Total Valid	22	100%
Total Missing	0	
Total	22	



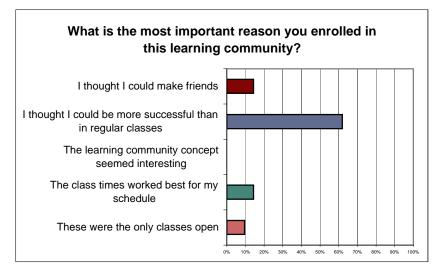
Response	Number	Percent
Yes	20	91%
No	2	9%
Total Valid	22	100%
Total Missing	0	
Total	22	

1. How did you find out about this learning community?

Response	Number	Percent
I saw it in the schedule of classes	2	10%
My teacher told me about it	9	43%
A counselor told me about it	3	14%
A friend recommended it	1	5%
Someone came to class and told	5	24%
I saw it on a flyer	1	5%
Total Valid	21	100%
Total Missing	1	
Total	22	



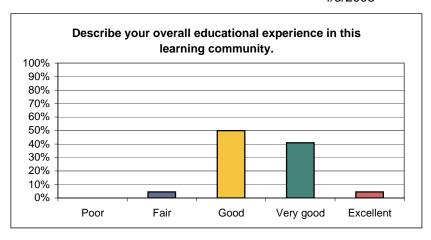
Response	Number	Percent
I thought I could make friends	3	14%
I thought I could be more	13	62%
successful than in regular classes		
The learning community concept	0	0%
seemed interesting		
The class times worked best for	3	14%
my schedule		
These were the only classes open	2	10%
Total Valid	21	100%
Total Missing	1	
Total	22	



Question	NI	ever	Rarely v E		Some	timos	0	ften	Very	Ofton	Total Respond ents	Total Students
Question								ten		Oiten		N
Connected and integrated ideas, concepts or skills from the different classes in the learning community when discussing material and doing assignments.	N 1	% 5%	N 2	% 9%	N 9	% 41%	N 8	36%	N 2	9%	n 22	22
 Looked at new ways to synthesize, connect or organize information, ideas and experiences. 	0	0%	0	0%	8	36%	13	59%	1	5%	22	22
Judged the quality, value and accuracy of methods, positions, arguments or information.	0	0%	2	9%	8	36%	9	41%	3	14%	22	22
Used theories or concepts to look at practical problems or perform new skills.	1	5%	4	18%	6	27%	8	36%	3	14%	22	22
7. Spoke up in class discussions and asked questions in class.	1	5%	5	23%	8	36%	3	14%	5	23%	22	22
8. Worked with classmates during class.	0	0%	0	0%	4	18%	8	36%	10	45%	22	22
Worked on assignments or discussed material with classmates outside of class.	1	5%	3	14%	12	55%	4	18%	2	9%	22	22
10. Discussed ideas from the readings, lectures or discussions with non-classmates outside of class.	2	9%	4	18%	8	36%	6	27%	2	9%	22	22
11. Discussed assignments or material individually with an instructor in class.	1	5%	3	14%	11	50%	6	27%	1	5%	22	22
12. Discussed assignments or material with an instructor outside of class.	4	18%	12	55%	6	27%	0	0%	0	0%	22	22
13. Discussed academic or career plans with a counselor or academic advisor.	2	9%	7	32%	3	14%	7	32%	3	14%	22	22
14. Discussed personal, family or other non-academic issues with a counselor.	16	73%	1	5%	4	18%	0	0%	1	5%	22	22
15. Put more time and effort into your work than you thought you would because of your classmates' expectations.	3	14%	1	5%	14	64%	2	9%	2	9%	22	22
 Had conversations with your classmates about diversity, such as race, ethnicity, religion, mental and physical challenges, or sexual orientation. 	2	9%	4	18%	8	36%	5	23%	3	14%	22	22

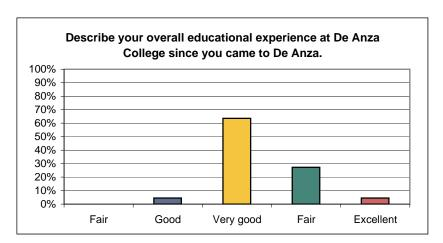
					_	,					Total Respond	
Question	Not	at all	Very	little	Sor			uch	Very	Much	ents	Students
17. My writing is more effective and clear.	N 0	% 0%	N 0	% 0%	N 11	% 50%	N 8	% 36%	N 3	% 14%	N 22	N 22
18. My speaking is more effective and clear.	1	5%	2	9%	11	50%	5	23%	3	14%	22	22
19. My thinking is more analytical and critical (questioning).	0	0%	2	9%	9	41%	10	45%	1	5%	22	22
20. I work more effectively with others.	0	0%	2	9%	9	41%	10	45%	1	5%	22	22
21. I learn more effectively.	0	0%	2	9%	11	50%	8	36%	1	5%	22	22
22. I have more confidence in my academic abilities.	0	0%	0	0%	13	59%	6	27%	3	14%	22	22
23. I have better study skills, including time management.	0	0%	3	14%	9	41%	5	23%	5	23%	22	22
24. I have more successful and satisfying social interactions.	0	0%	1	5%	9	41%	10	45%	2	9%	22	22
25. I am better at using counseling, academic and other student services.	1	5%	5	23%	10	45%	6	27%	0	0%	22	22
26. I am more successful because I have gotten the support I need.	1	5%	1	5%	13	59%	4	18%	3	14%	22	22
		s not	not frie	ortive	a lit frien	dly,	supp	ndly, ortive	supp	riendly, ortive	Total Respond	Total Students
Question		ply	or he	•	suppo			nelpful		nelpful	ents	
27. Describe the quality of your relationships with teachers in this learning community.	N 1	% 5%	N 0	% 0%	N 2	% 9%	N 13	% 59%	N 6	% 27%	N 22	N 22
28. Describe the quality of your relationships with the counselor in this learning community.	8	36%	1	5%	4	18%	3	14%	6	27%	22	9
29. Describe the quality of your relationships with classmates in this learning community.	0	0%	0	0%	6	27%	8	36%	8	36%	22	9

Response	Number	Percent
Poor	0	0%
Fair	1	5%
Good	11	50%
Very good	9	41%
Excellent	1	5%
Total Valid	22	100%
Total Missing	0	
Total	22	



31. Describe your overall educational experience at De Anza College since you came to De Anza.

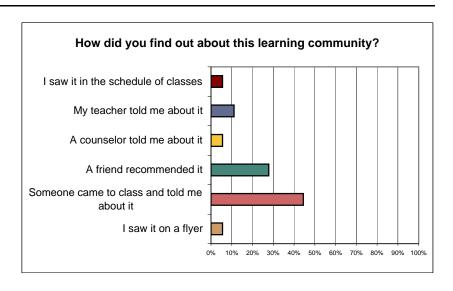
Response	Number	Percent
Fair	0	0%
Good	1	5%
Very good	14	64%
Fair	6	27%
Excellent	1	5%
Total Valid	22	100%
Total Missing	0	
Total	22	



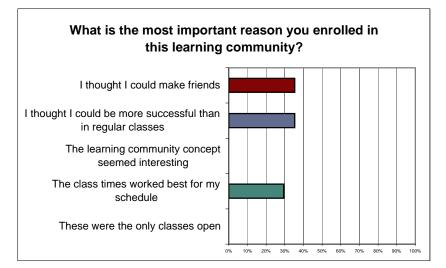
Response	Number	Percent
Yes	20	91%
No	2	9%
Total Valid	22	100%
Total Missing	0	
Total	22	

1. How did you find out about this learning community?

Response	Number	Percent
I saw it in the schedule of classes	1	6%
My teacher told me about it	2	11%
A counselor told me about it	1	6%
A friend recommended it	5	28%
Someone came to class and told	8	44%
I saw it on a flyer	1	6%
Total Valid	18	100%
Total Missing	0	
Total	18	



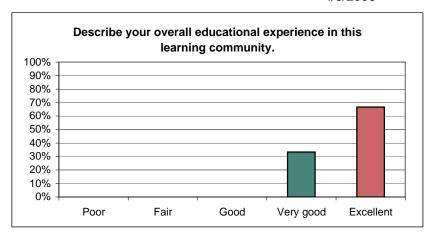
Response	Number	Percent
I thought I could make friends	6	35%
I thought I could be more	6	35%
successful than in regular classes		
The learning community concept	0	0%
seemed interesting		
The class times worked best for	5	29%
my schedule		
These were the only classes open	0	0%
Total Valid	17	100%
Total Missing	1	
Total	18	



Overtice				/Hardl	0	·	01		\	061	Total Respond ents	Total Students
Question		ever	y E		Some		_	ten	Very	Jiten		
 Connected and integrated ideas, concepts or skills from the different classes in the learning community when discussing material and doing assignments. 	N 0	% 0%	N 2	% 11%	N 4	% 22%	N 8	44%	N 4	22%	n 18	N 18
4. Looked at new ways to synthesize, connect or organize information, ideas and experiences.	0	0%	3	17%	4	22%	7	39%	4	22%	18	18
Judged the quality, value and accuracy of methods, positions, arguments or information.	0	0%	4	22%	5	28%	6	33%	3	17%	18	18
6. Used theories or concepts to look at practical problems or perform new skills.	0	0%	2	11%	9	50%	5	28%	2	11%	18	18
7. Spoke up in class discussions and asked questions in class.	2	12%	5	29%	6	35%	1	6%	3	18%	17	18
8. Worked with classmates during class.	0	0%	1	6%	3	17%	5	28%	9	50%	18	18
Worked on assignments or discussed material with classmates outside of class.	0	0%	1	6%	3	17%	5	28%	9	50%	18	18
10. Discussed ideas from the readings, lectures or discussions with non-classmates outside of class.	1	6%	4	22%	5	28%	7	39%	1	6%	18	18
11. Discussed assignments or material individually with an instructor in class.	2	11%	6	33%	7	39%	3	17%	0	0%	18	18
12. Discussed assignments or material with an instructor outside of class.	6	33%	7	39%	2	11%	2	11%	1	6%	18	18
13. Discussed academic or career plans with a counselor or academic advisor.	4	22%	6	33%	1	6%	7	39%	0	0%	18	18
14. Discussed personal, family or other non-academic issues with a counselor.	13	72%	1	6%	1	6%	2	11%	1	6%	18	18
15. Put more time and effort into your work than you thought you would because of your classmates' expectations.	0	0%	3	17%	6	33%	8	44%	1	6%	18	18
16. Had conversations with your classmates about diversity, such as race, ethnicity, religion, mental and physical challenges, or sexual orientation.	0	0%	3	17%	6	33%	8	44%	1	6%	18	18

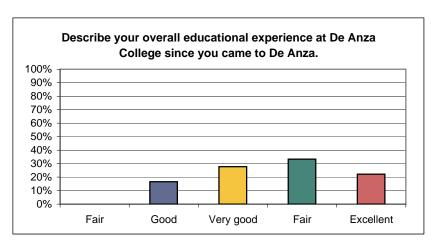
											Total	
Overation			.,	Part	_				.,		Respond	Total
Question		at all	Very		Sor			uch		Much	ents	Students
	N	%	N	%	N	%	N	%	N	%	N	N
17. My writing is more effective and clear.	1	6%	2	11%	11	61%	3	17%	1	6%	18	18
18. My speaking is more effective and clear.	0	0%	1	6%	5	28%	8	44%	4	22%	18	18
19. My thinking is more analytical and critical (questioning).	0	0%	1	6%	3	17%	9	50%	5	28%	18	18
20. I work more effectively with others.	0	0%	1	6%	11	61%	4	22%	2	11%	18	18
21. I learn more effectively.	0	0%	0	0%	7	39%	9	50%	2	11%	18	18
22. I have more confidence in my academic abilities.	1	6%	0	0%	6	33%	7	39%	4	22%	18	18
23. I have better study skills, including time management.	0	0%	4	22%	9	50%	1	6%	4	22%	18	18
24. I have more successful and satisfying social interactions.	2	11%	0	0%	7	39%	5	28%	4	22%	18	18
25. I am better at using counseling, academic and other student services.	2	11%	5	28%	5	28%	4	22%	2	11%	18	18
26. I am more successful because I have gotten the support I need.	1	6%	2	11%	9	50%	3	17%	3	17%	18	18
	doe	s not	not frie	•	a lit frien			ndly, ortive	-	iendly, ortive	Total Respond	Total
Question		ply	or he		suppo			nelpful		elpful	ents	Students
	N	%	N	%	N	%	N	%	N	%	N	N
27. Describe the quality of your relationships with teachers in this learning community.	0	0%	1	6%	1	6%	4	22%	12	67%	18	18
28. Describe the quality of your relationships with the counselor in this learning community.	8	44%	1	6%	3	17%	2	11%	4	22%	18	18
29. Describe the quality of your relationships with classmates in this learning community.	0	0%	0	0%	5	28%	4	22%	9	50%	18	18

Response	Number	Percent
Poor	0	0%
Fair	0	0%
Good	0	0%
Very good	6	33%
Excellent	12	67%
Total Valid	18	100%
Total Missing	0	
Total	18	



31. Describe your overall educational experience at De Anza College since you came to De Anza.

Number	Percent
0	0%
3	17%
5	28%
6	33%
4	22%
18	100%
0	
18	
	0 3 5 6 4 18 0



Percent Percent
100%
0%
100%