Orientation to Skills 232/233 Adjunct Study Skills



About Us

Learn more about the Student Success Center





Passing this Course

We want you to succeed!



Group Sessions

Learn more about our Group Sessions



Skills Labs

Types of Labs & Lab Topics



Odds & Ends

About Final Grades, Reminders, Next Steps





Welcome to De Anza's Academic Skills Center!


You are about to complete the Orientation for Adjunct Skills 232/233. This ½ unit Pass/No Pass course is designed to help you reach your learning goals in your content course.

After you complete the Orientation and online Study Skills Inventory, you will need to complete a short quiz in Catalyst.

Use the arrows in the left pane to move through the content of this Orientation.









We Are Here to Help!







Stephanie Pham
Skills Program Coordinator,
Student Success Center
phamstephanie@6da.edu
408-864-8253





Student Success Center staff and student assistants are also available to help you.



Hours and Location

The Academic Skills Center is located in ATC 302.

Come see us!

Monday — Thursday 9:00 am - 12:30 pm & 1:30 pm - 5:30 pm
Fridays 9:00 am - 12:30 pm
(CLOSED FOR LUNCH 12:30-1:30 PM)







Orientation to Skills 232/233 Adjunct Study Skills





Learn more about the Student Success Center





Passing this Course

We want you to succeed!





Group Sessions

Learn more about our Group Sessions



Skills Labs

Types of Labs & Lab Topics



Odds & Ends

About Final Grades, Reminders, Next Steps





Passing This To Pass This Course, You Must...

- Attend the first group session to receive an add code. Space is limited to the first 10 students seated on time at group session.
- Officially **register** for Adjunct Skills 232 via MyPortal or in Admissions and Records during Weeks 3 & 4 (by deadline, see Course Syllabus).
- Complete the **Orientation Quiz in Catalyst** by the end of week 5, and the **Final Survey** at the end of the quarter.
- Attend and participate in at least 6 weekly Adjunct group tutoring sessions. We recommend that you attend ALL group sessions.
- Complete 4 Skills Labs by the end of Week 8, and submit them in Catalyst by the deadline. Don't make the mistake of waiting until the last minute!







Preview Week

- Attend a group session in **Week 2** to meet the Supplemental Instructor (Tutor) and learn about enrolling in this ½ unit class.
- Reserve an Add Code for Week 3.
- Meet other students from your class or another section with the same instructor.
- Ask questions about the required skills labs and learn about the in-person and online options.
- Check the Group Session Schedule for days, times, and location: http://deanza.edu/studentsuccess/academicskills/studysessions.html







Course Structure

Adjunct Skills 232/233 has TWO components:

Group sessions, led by a student Supplemental Instructor (S.I.) who has already passed your course with an "A" grade. The S.I. has been selected by your instructor and interviewed and trained by the Academic Skills Center to help your group work together to use effective learning strategies to master course material.

Visit:

http://www.deanza.edu/studentsuccess/academicskills/studysessions.html

Skills Labs, available online or as workshops. You must complete four labs on different topics. They will help you study more effectively and teach you learning strategies so you **STUDY SMARTER, NOT HARDER!** Visit:

http://www.deanza.edu/studentsuccess/academicskills/skillslabs.html





Orientation to Skills 232/233 Adjunct Study Skills





Learn more about the Student Success Center





Passing this Course

We want you to succeed!





Group Sessions

Learn more about our Group Sessions





Skills Labs

Types of Labs & Lab Topics



Odds & Ends

About Final Grades, Reminders, Next Steps





Overview of Group Sessions

- Your first group session begins the third week of the quarter.
 You must attend the first session in order to receive an add code.
- For updated group schedules and locations, visit
 http://deanza.edu/studentsuccess/academicskills/studyses

 sions.html
- Please show up to your group session on time, and be prepared to actively participate with your group leader and the other students in your group. Bring all your notes, texts and questions from the class.







How Group Sessions Work

Students work with an SI leader who:

 Leads activities to practice and review concepts

- Helps group members respond to each other's questions
- Models study strategies for that work
- Creates a fun, energetic environment
- Builds a supportive learning community









Student Expectations for Group Sessions

Students in a group:

- Show up on time
- Actively participate
- Come prepared
- Take notes and bring class materials
- Meet other students and make friends
- May meet to study together at other times







Orientation to Skills 232/233 Adjunct Study Skills





Learn more about the Student Success Center





Passing this Course

We want you to succeed!





Group Sessions

Learn more about our Group Sessions





Skills Labs

Types of Labs & Lab Topics





About Final Grades, Reminders, Next Steps





About Skills Labs

Skills labs help you to learn and use effective college study strategies. You select what you want to learn and how you want to learn it.

Our goal is to help you...

Study Smarter, Not Harder!


The **Skills Lab Sheet** and web page explain the choices, assignments and requirements:

http://www.deanza.edu/studentsuccess/academicskills/skillslabs.html









Getting Started with Skills Labs

Look at the results of the **Study Skills Inventory** you will take as part of the Orientation Quiz. This will point you to areas you need to improve.


- Review the Skills Lab Sheet. Handouts are also available at the Skills Center in the ATC 302 and will be given out by your Supplemental Instructor
- Review the Workshop Schedule and attend an in-person workshop during weeks 4-8 of the quarter. We recommend these—you'll meet people and have fun!
- Decide on the topics and formats you will do, and plan accordingly
- Mark your calendar with the lab deadline on the Syllabus & Course Outline.
- Submit all four labs online in Catalyst before the deadline. No exceptions!

START EARLY!

START EARLY!







Types of Labs


You can mix and match various types of labs, as long as you choose four different topics. Formats include:

- Skills Workshops (in ATC 303 weeks 4-8--see schedule)
- Online videos, articles or presentations
- Content-specific learning strategies
- Content-specific textbook activities









Lab Topics on Study Strategies









Specialized Labs

If you don't see a topic that interests you, or are repeating, or are just curious about other lab options, ask us about:

- Community Service Activity (CSA. Lab)
- Course-Related Activity (CRA Lab)
- Co-Supplemental Instructor Practicum (CO-SI Lab)
- Group Study Activity (GSA Lab, for the whole group to complete)

Ask your Supplemental Instructor or come to the office for instructions







Requirements to Pass a Lab

- 1. Check the **Skills Lab Sheet** to choose a topic (your Study Skills Inventory will point to areas you need to improve.)

 <u>View our Skills Lab Sheet (will open in new window)</u>
- 2. Attend workshops in ATC 303 or complete online activities.
- 3. Write a **250-word journal entry** for each of the topics that you choose. Describe what *you* learned and how *you* will apply the learning skills/study strategy to *your* academic performance or personal life. Be personal and unique; avoid generalizations. (More about this on next slide.)
- 1. Log-in to Catalyst and submit one journal for each assignment link.
- 1. Labs will usually be graded within one week after due date. Scores are posted in your Catalyst "**Grades**" section.







Lab Journal

The Journals should be a self-reflective analysis or a review of *your* own personal habits, behaviors, experiences, and insights. Use "I" statements that apply specifically to you. Avoid general statements.

- Your grammar does not need to be perfect, but do your best to write clearly so we can understand you. Some mistakes are OK—we grade based on content, not style.
- 250 words minimum for full credit.
- If we suspect plagiarism of any kind you will fail the lab, and may fail the class.
- Label clearly (see below.)



http://www.deanza.edu/studentsuccess/academicskills/labjournal.html







Submitting Labs in Catalyst

- Log-in to Catalyst and click on your SKIL 232/233 course https://catalyst.deanza.edu/
- 2. Click Lab #1, Lab #2, Lab #3, or Lab #4 under the course topic Labs
- **1. Type** in a separate document, then paste your Journal into the text box for Lab #1, Lab #2, Lab #3, or Lab #4.
- 1. Check formatting after you paste—be sure it is readable.
- 2. In the Subject Line for each lab assignment, label the type of lab (i.e. Skills Workshop) and the lab topic (i.e. Goal Setting)



Example label: Skills Workshop on Anti-Procrastination

Orientation to Skills 232/233 Adjunct Study Skills





Learn more about the Student Success Center





Passing this Course

We want you to succeed!





Group Sessions

Learn more about our Group Sessions





Skills Labs

Types of Labs & Lab Topics





Odds & Ends

About Final Grades, Reminders, Next Steps







Remember...

To pass this class you need to successfully complete the following activities:

- Orientation & Study Skills Inventory Quiz and the end-of-the-quarter Final Survey
- Group Study Sessions with Tutor, a minimum of 6 sessions
- 4 Skills Labs (250 words minimum per lab)

*The end-of-the-quarter **Final Survey** link will be opened in Weeks 10 and 11 on the Orientation homepage. You will be sent an email reminder to complete this activity. Your feedback is important!







Final Grades



- No final exam is given in Adjunct Skills 232/233. The last group session is in week 11, unless your group has arranged a review session.
- Grades are based on completion of orientation, attendance at group sessions, and on-time submission and quality of skills labs. Review course syllabus for details and deadlines.
- Final grades (P/NP) will be recorded during finals week.
- Your grade will be sent to your content course instructor, who may assign extra credit.







Resources

Refer to the Orientation web page for **handouts** and more: http://deanza.edu/studentsuccess/academicskills/adjunctskillsorientation.html

You'll find links to the course syllabus, a getting started guide for Catalyst and other important information.

Please don't be shy...ask staff if you need help with anything!







Congratulations! You Completed the Orientation!

What would you like to do next?

Start Over...

Feel like you need to review this material again before taking the quiz?



Take the Online Study Skills Inventory

You'll need the results for our online quiz.

Will open in a new tab/window.
Make note of your results &
return to this tab/window to link
to our Orientation Quiz.



Take the Orientation & Study Skills Inventory Quiz

You can re-take it untilyou get 100%.
A passing grade is 75% - 100%.

Will open in a new tab/window. You will need to log into Catalyst.













