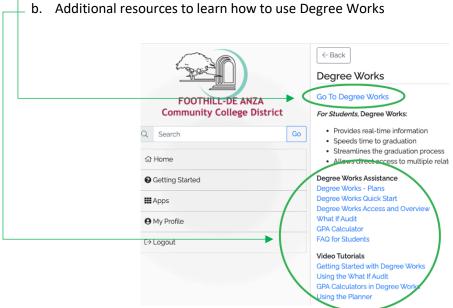
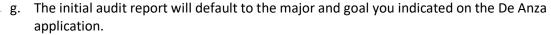
Certificate of Achievement in Asian American Studies How to check your progress

- I. Part 1: Accessing the Degree Works Application to Check for Progress:
 - a. Log into your student portal account
 - b. Click on the "Apps" link on the left side of the screen

I. Part 2: Using Degreeworks

a. Click on "Go To Degree Works" to open the app

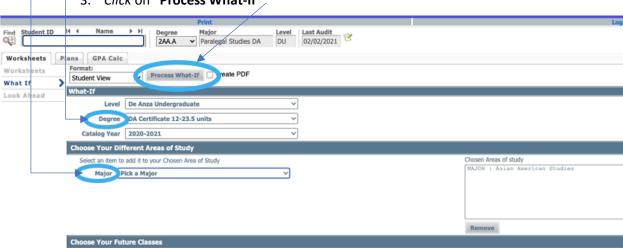


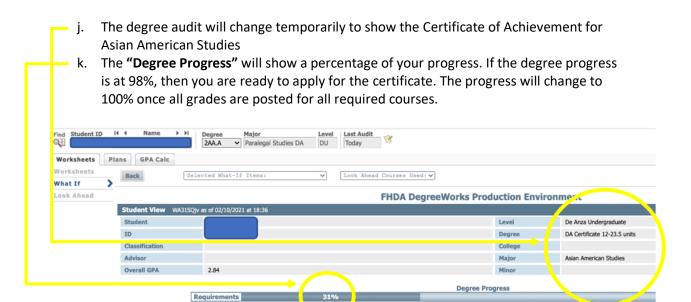


h. If your major and goal is not the certificate of achievement in Asian American Studies, then use the **"What if"** function on the left side of the screen to change the audit report temporarily to see your progress



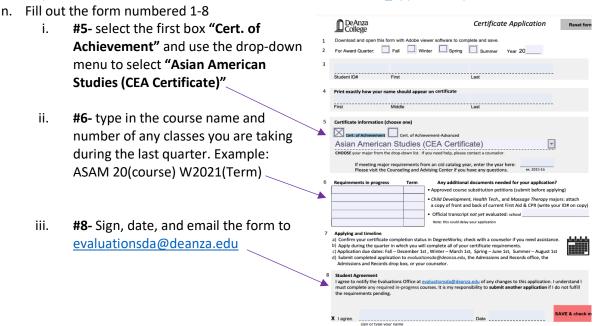
- i. Change 2 fields:
 - 1. Degree: use the drop-down menu and select "DA Certificate 12-23.5 units"
 - 2. Major: use the drop-down menu and select "Asian American Studies"
 - 3. Click on "Process What-If"





II. Part 3: Applying for The Certificate

- I. Submit the application during the last quarter that you will be done.
- m. Click https://www.deanza.edu/admissions/documents/certificate application.pdf



NOTE:

<u>Receiving the certificate:</u> Currently students will receive an electronic version of the certificate after the application is processed. If you want a physical copy, please include a message requesting for the physical copy. The physical copy will be sent when once we are allowed back on campus to print. <u>Processing time:</u> Application will be process once grades are posted. It can take approximately 3 months of less.